

SIZING CHART

(23-32mmHg)

1



Measure ankle circumference in centimetres (cm)

Two-fingers width above ankle bone

2



Check ankle measurement chart for size

3



Observe limb proportions

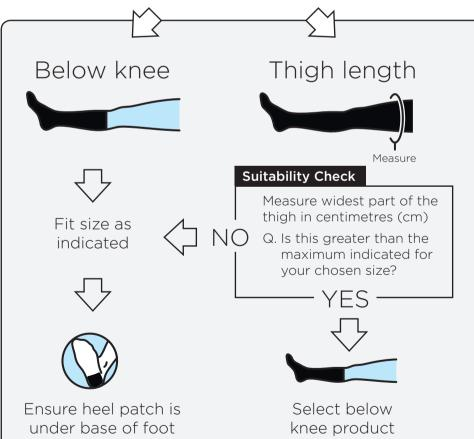
Is the calf in proportion to the ankle?

4





Are you fitting below knee or thigh length?



5



Record chosen size and document in notes Re-check measurements and fitting regularly

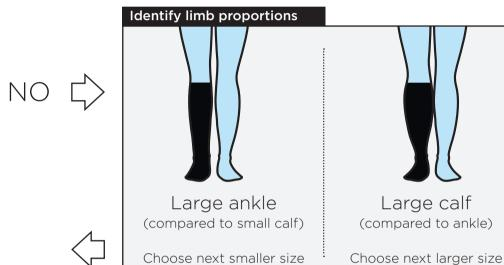
Griffiths and Nielsen Ltd.

Maydwell Avenue, off Stane Street,

Slinfold, Horsham, West Sussex RH13 0GN





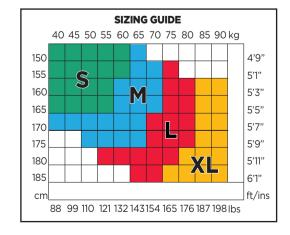


Refer to packaging for application instructions and contra-indications

FITLEGS*2 (23-32mmHg)

Suitability	/ Checl

	Ankle measurement	Size	BELOW KNEE Order Code	THIGH Order Code	Measurement based on height & weight	TIGHTS Order Code	Maximum Thigh Circumference
В	19 - 23cm	Small	457030	457034		457046	65cm
— а	23 - 26cm	Medium	457031	457035	See table	457047	70cm
С	26 - 29cm	Large	457032	457036	below for	457048	78cm
~	29 - 33cm	Ex-Large	457033	457037	full sizing for	457049	82cm
B e i	19 - 23cm	Small	457016	457021	Fitlegs Class	457050	65cm
	23 - 26cm	Medium	457017	457022	2 tights	457051	70cm
9	26 - 29cm	Large	457018	457023	range	457052	78cm
Ф	29 - 33cm	Ex-Large					82cm
W	19 - 23cm	Small	457038	457042			65cm
h	23 - 26cm	Medium	457039	457043			70cm
~	26 - 29cm	Large	457039	457044			78cm
е	29 - 33cm	Ex-Large	457040	457045			82cm



Tape measure - Order code: 405001